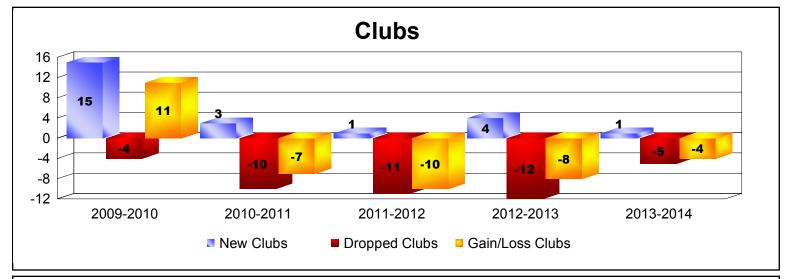
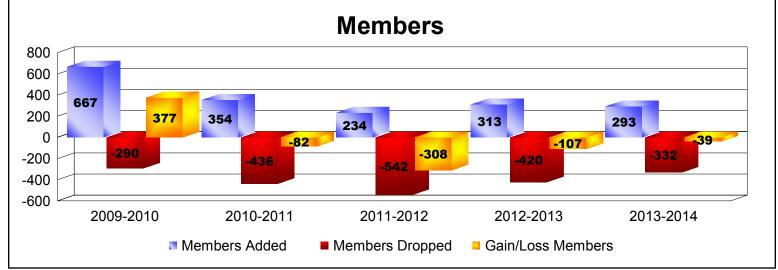
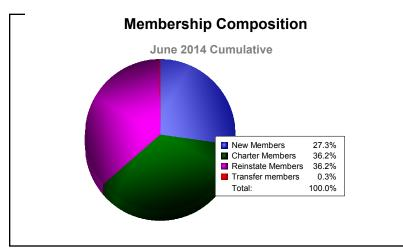
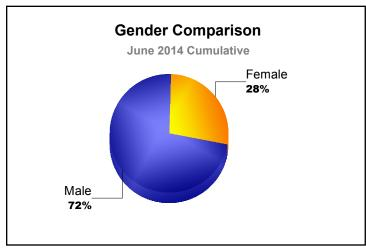
District 321B2 As of June 2014 Cumulative

Year	New Clubs	Dropped Clubs	Gain/ Loss Clubs	New Members	Charter Members	Reinstate Members	Transfer Members	Total Member Added	Total Members Dropped	Gain/ Loss Members
2009-2010	15	-4	11	297	306	63	1	667	-290	377
2010-2011	3	-10	-7	234	74	43	3	354	-436	-82
2011-2012	1	-11	-10	79	20	134	1	234	-542	-308
2012-2013	4	-12	-8	119	101	50	43	313	-420	-107
2013-2014	1	-5	-4	80	106	106	1	293	-332	-39
Average	5	-8	-4	162	121	79	10	372	-404	-32









MBR0065 Page 1 of 1 9/2/2014 12:30:22PM